TOWARDS THE DIGITAL ENCODING OF HISPANIC WHITE MENSURAL NOTATION

HACIA LA CODIFICACIÓN DIGITAL DE LA NOTACIÓN MENSURAL BLANCA HISPÁNICA

David Rizo Valero

Universidad de Alicante

Instituto Superior de Enseñanzas Artísticas (ISEA.CV) drizovalero@gmail.com ORCID iD: https://orcid.org/0000-0003-3448-2688

Beatriz Pascual Sánchez

Instituto Superior de Enseñanzas Artísticas (ISEA.CV) info@beatrizpascual.net ORCID iD: https://orcid.org/0000-0003-2287-0317 .Iosé Manuel Iñesta Quereda

Universidad de Alicante inesta@dlsi.ua.es ORCID iD: https://orcid.org/0000-0001-6184-4694

Antonio Ezquerro Esteban

Institución Milá y Fontanals, CSIC ezquerro@imf.csic.es ORCID iD: https://orcid.org/0000-0001-7289-059X

Luis Antonio González Marín

Institución Milá y Fontanals, CSIC gzmarin@imf.csic.es ORCID iD: https://orcid.org/0000-0001-5769-8268

Abstract

In this work, the elements necessary for digitally encoding music contained in manuscripts from the centuries 16th to 17th are introduced. The solutions proposed to overcome the difficulties that generate some of the aspects that make this notation different from the modern Western notation are presented. Problems faced are, for example, the absence of bar lines or the duration of notes that are based on the context. The new typographic font "Capitán", created specifically to represent this type of early notation, is also presented.

Key words

Digital encoding, Music, Hispanic White Mensural Notation, Renaissance, Baroque, Typographical Fonts, Paleography

Resumen

En este trabajo se presentan los elementos necesarios para codificar digitalmente música preservada en manuscritos de los siglos XVI y XVII. Se presentan soluciones, propuestas para superar las dificultades que generan algunos aspectos que hacen esta notación diferente de la notación occidental moderna. Los problemas abordados son, por ejemplo, la ausencia de líneas divisorias o la duración de las figuras, que se basan en el contexto. También se presenta la nueva fuente tipográfica "Capitán", específicamente creada para representar este tipo de notación antigua.

Palabras clave

Codificación digital, Música, Notación Mensural Blanca Hispánica, Renacimiento, Barroco, Fuentes Tipográficas, Paleografía

1. INTRODUCTION

Three ways of generating new content for the global musical corpus can be distinguished: a) the creation of original music by composers; b) the review by musicologists of previous musical editions or known manuscripts; and finally, c) the result of the study by musical paleographers of unpublished manuscript or printed material that, after transcribing it to modern musical notations, make that content accessible to any interested musician. According to Strayer¹, "New things are often viewed as being better and more advanced than older counterparts; however, new does not denote superior." In this work we are going to focus on this last type of musical production: that obtained from the analysis by musical paleographers of unpublished works.

Musical notation has evolved over the centuries to become one of the various musical writing systems commonly used today, such as modern Western notation or poly phonic instrument tablatures². In general, most of the original material of each period is written according to the rules considered valid at that time. Thus, omitting aspects such as harmony and taking into account only the notation, it could be said that almost any occidental musical work would be written in pneumatic notation, in mensural writing, or in modern notation. However, the evolution inherent in any language, and in particular music, entails changes in its notation, which is progressively assimilated. For that reason, it is possible to find scores that do not fully comply with the norms dictated by the treatises which in each period have guided composers and musicians. This is what happens in the white mensural notation of the Hispanic territories between the 16th and 18th centuries. Being a notation that shares many elements with the "international" white mensural notation used in previous centuries in the rest of Europe, it has many details that make it very different³.

Currently there is no software system or computational proposal capable of encoding and representing this type of particular notation. This is due mainly to the fact that there are not too many specialists capable of correctly interpreting this type of source and because most of the available content is handwritten, leading to a great variability in the symbols and styles used. A misinterpretation of a symbol can lead to a major change in the musical content. It is necessary, therefore, the use of an interactive editing system capable of assisting the musicologist in the transcription of this type of music when dealing with a large volume of manuscripts. In this paper, we introduce the necessary elements to build a computerized notation system to digitally transcribe digitally written musical manuscripts in Hispanic white mensural notation from the 16th to the 18th centuries, and we present the proposed solution to address some of the aspects that make this notation different to Common Western Music Notation (CWMN)⁴, such as the absence of dividing lines. Our proposed system architecture is depicted and early prototypes of each module are described. Namely, a software score editor able to deal with the specifics of this notation, a digital typographic font developed on purpose for being included in the score editor software, created from original manuscripts to visually communicate the rhythmic dimension of music in the same way as original manuscripts, and a mensural to modern notation transducer.

This article is organized as follows: in the next section we briefly introduce the basic and most common elements of the notation that will be found in the target manuscripts. Next, we present the architecture of the system and detail each of its parts. Finally, we will show a small example of transcription and conclude by indicating some future lines of work.

1.1. Basic elements of Hispanic white mensural notation

This section is not intended to be an introduction to white mensural notation because it is too complex to be summarized in a few short lines. The reader is referred to the books by Rubio⁵ and Ezquerro⁶. We will only present here the basic elements to understand the operation of the transcription system. Notation cannot be isolated from the context in which it served⁷. It is necessary to know the context in which the specific musical notation is used to be able to understand the reason of some practices that we are going to review.

1.1.1. Context

It is necessary to define the context from several points of view: political/religious, geographical, and historical. Regarding the first one, we are dealing with written music between the 16th and 18th centuries. At that time, although tending to decay, Spain is the center of the greatest empire of the time comprising, in addition, part of the Iberian peninsula, the overseas territories in America, the Philippines and several European countries (Flanders, Naples...). Religion, in particular the Catholic one, is part

6 EZQUERRO ESTEBAN (2009).

7 STRAYER (2013).

¹ STRAYER (2013).

² STRAYER (2013).

³ EZQUERRO ESTEBAN (2009); EZQUERRO ESTEBAN (1999).

⁴ PUGIN (2009); BELLINI and NESI (2004); RENZ (2002).

⁵ RUBIO (1956).

of the politics at that moment. Thus, the Catholic Church is an essential pillar in the sociopolitical organization of the time, which is the one that demands the service of musicians and, therefore, sponsors most of the musical creation. In the rest of Europe it is the civil aristocracy (the nobility courts) that overwhelmingly sponsors composers and musicians for their social, commercial, and political purposes.




Figure 1. Tabula compositoria (Saragossa cathedrals musical archive)

In Spain and its territories, most of the music is created to be used in the various daily religious services. The chapel master must create a composition, which may be original, for each of those services. Since paper is expensive at the time, a wooden board is frequently used where the composer registers the first stage of his musical composition: *tabula compositoria* (see Figure 1). From it, the parts are copied in papers, that are then distributed to the different voices and instruments of the musical chapel (Figure 2). It is important to note that in many cases this task is carried out by boys whose voice is changing and not being useful to sing, they work during that period as copyists until they qualify for a position as a professional musician by opposition. Thus, with a large number of manuscripts to copy, and even though they usually are sufficiently trained for the musical reading, they introduce errors in the copy that is the one that survives in our days.



Figure 2. Manuscript parts (Saragossa cathedrals musical archive)

Conversely, in the rest of Europe, written music was mainly distributed through printed copies (see Figure 3).

There are, therefore, two basic differences between the content of the Spanish manuscripts and the printed ones of the rest of Europe: the frequency in the appearance of errata in notation and the diversity of stylistic elements.



Figure 3. Printed score (http://gallica.bnf.fr/ark:/12148/ btv1b8538821j/f14.image)

Carrying on with the problem contextualization, the second aspect to take into ac- count is the historical one. We can establish some fundamental milestones in the evolution of written music. Without going back to early notations such as Greek alphabetic one, we establish as a starting point the pneumatic notation, which emerged at the end of the first millennium as a mnemonic technique to remind the singers of the melodic outline and heights of a musical piece, mainly monodic and with a rhythm determined by the prosody of Latin language. Since rhythm is given by the underlying text, it is not necessary to explicitly represent it in the notation.

With the birth of vernacular languages and their use as text in sung works replacing the Latin text, which had a known fixed rhythmic structure, the need of representing explicitly the rhythm in musical notation with text in romance arises. Polyphony (which does not always run homophonic) appears, that requires some way of voice alignment. As a means of accommodating these requirements, mensural notation is developed, where the different figures already have a rhythmic duration meaning. At that time it was not usual to use bar lines. Finally, according to the specific needs of the music language evolution, the modern Western notation nowadays used, emerged.

The notation we deal with in this work is situated in the last times of the mensural notation. Being a handwriting made in the religious context, it is usual to find in the manuscripts elements of pneumatic notation widely extended as religious notation, and in the later manuscripts, elements of modern notation.

1.1.2. Rhythmic notation

Next we will briefly introduce some basic concepts of the metric used in Hispanic mensural notation. As we have already pointed out, we will only present those concepts necessary for the comprehension of the transcription system⁸.

In this type of notation, there is no visual horizontal subdivision in bars, so no bar lines are found. However, we do have a mensuration sign (currently known as meter signature) that initially determines the duration relationships that the figures represented in the score will have (see Figure 4).




Figure 4. Common mensuration signs

Figures are divided into *perfect* and *imperfect*. *Perfect* when they are equal to thirds of those immediately superior in length and *imperfect* when they are equal to halves. The perfection can be determined by the mensural sign, by the onset time (if it is a syncopation or not) and, above all, by the context in which we find the note (by its positioning with respect to other surrounding figures). Perfection or imperfection determines the actual duration of the current note. As guidance to the player, and following very specific rules that are not always (although almost systematically) fulfilled, the heads of the notes are colored in a practice called *blackening* (see Figure 5). In short, it can be said that every blackened or colored figure has become *imperfect*. that is, they are equivalent to two of the figures immediately inferior in value, and void figures, those not colored, remain perfect lasting three figures immediately inferior in value.

As an example, in the case of a minor proportion mensural sign, a *semibrevis* figure that onsets on time (see Table 1), if followed by another *semibrevis*, it will be *perfect* (that is, it will equal three *minims*) and therefore, it will not be colored. The fact that this *semibrevis* is *perfect* implies

⁸ The reader can consult more details on the rules of perfection and coloring in (RUBIO 1956) and (EZQUERRO ESTEBAN 2009).

that it should last the equivalent of three *minims*. If, on the other hand, it appears after a *minim*, both the *minima* and the *semibrevis* will be blackened, both imperfected, so that the *semibrevis* will have the duration equivalent to two *minims* (Figure 5).





(b)- Perfect

semibrevis

(a)- Non colored imperfect semibrevis

(c)- Imperfect colored semibrevis

Figure 5. Coloring of figures

1.2. Objective

The aim of this work is to define some of the necessary tools to, eventually, develop a full-fledged score editor that will assist the transcription of Hispanic music from the 16th to the 18th centuries in mensural notation, and create some proof-of-concept prototypes that demonstrate the suitability of the proposal. Specifically, these tools must be able to faithfully capture the musical content, respecting the different stylistic variants and helping to annotate and correct errors of the manuscripts themselves. Finally they should be able to assist in the transcription of the mensural notation to a modern notation.

To achieve this goal there are several obstacles to be overcome, such as the fact that there are so many calligraphic styles as scribes, that we will find elements of ancient and modern notation embedded in the mensural manuscripts. Other problems such as the physical defects of the source, in which we will sometimes find holes, ink spots or, on the contrary, absence of pigment that make difficult the identification of the written elements, will not be approached in this work.

Figure	White	Colored	Rest
Maxima	teres		Ш
Longa	No.		Ŧ
Brevis		101	Ŧ
Semibrevis	ШИ		
Minima	C II		H
Seminima	手	-	4

 Table 1. Mensural figures most frequently used in ternary rhythms

1.3. Background

Currently the transcription of handwritten fonts in Hispanic mensural notation is being performed by editing commercially available publishers such as Sibelius⁹ and Finale¹⁰, to later edit the image that is generated after the score is printed¹¹.

Regarding the transcription of early printed sources to digital formats in which the musical information is codified, as far as we know, only three works can be found in the scientific literature. The first, and oldest, is the one done since 1984 at the University of Melbourne and the University of La Trobe in Australia with the *Scribe* system¹². Being the initial aim of this project the encoding of medieval music in pneumatic notation, it evolved to allow the edition of French and Italian mensural notation from the beginning of 15th century.

- 11 EZQUERRO ESTEBAN (2000).
- 12 STINSON and STOESSEL (2014).

⁹ http://www.sibelius.com

¹⁰ http://www.makemusic.com

The Computerized Mensural Music Editing (CMME) project, currently housed at Utrecht University¹³, aimed at digitally editing printed works of Dufay, Josquin, Machaut, Palestrina and Tallis. Finally, focusing on the same type of repertoire printed, the most recent contribution we can find is the project Aruspix¹⁴, which aims to have a means to obtain the musical content from images of the scores in what is called OMR (optical music recognition). None of the above systems focuses their attention on the period or the specific notation we deal with in our work.

2. PROPOSED SYSTEM

The representation and edition of scores by computer has been taking place for decades¹⁵. In general, a score editor requires algorithms to properly distribute elements in space¹⁶, a musical typography (except in the case of an old score editor named SCORE that draws geometric objects), and computational musical models that guide the action of the user when introducing or editing musical contents (Figure 6).

Besides the universally extended applications such as Finale and Sibelius, there are non-commercial initiatives that allow high-quality music engraving (Lilypond)¹⁷, Verovio)¹⁸ or the interactive edition of modern Western notation (Musescore)¹⁹. However, none of the available options is ready to work with the type of notation that concerns us in this work. For this reason, we have opted to develop a prototype of score editor on purpose that allows us to digitize the contents in Hispanic manuscript mensural notation.

The prototype has been developed using the JavaFX 8 language²⁰. For the graphical representation of the scores, the algorithms described by Bellini have been used²¹. The specific components not available in any other score editor are the contribution of this article.

Above we mentioned that, in general, the perfection of the notes and their coloring are guided by rules of common use established in theoretical treatises of the time, but nevertheless, we found many inconsistencies in the

- 14 PUGIN (2009).
- 15 BYRD (1984).
- 16 BYRD (1984); RENZ (2002).
- 17 http://www.lilypond.org
- 18 PUGIN, ZITELLINI and ROLAND (2014).
- 19 http://www.musescore.org

20 Java FX (http://www.oracle.com/technetwork/es/java/javafx/ overview/ index.html) is a framework for the development of graphical user interfaces built on the Java programming language.

21 BELLINI and NESI (2004).

manuscripts with those norms that could be errata or, on the other hand, could be given by a misunderstanding by the com- poser or the copyist, or perhaps by the simple evolution of the written musical language. In order to allow the score editor to support this type of abnormality, the computational musical model, initially constructed from the theoretical norms of musical mensural writing, is also capable of learning from the user's action.

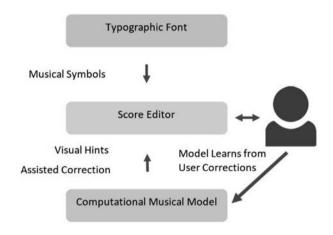


Figure 6. Proposed system architecture.

2.1. Typographic font: Capitán

The typographic font initially named Solera²² and renamed as *Capitán* in honor of master Romero or Maestro Capitán, chapel master of the court of Felipe III and Felipe IV, intends to recall the essence of the original manuscripts, while being readable and elegant. For this, an analytical study of the elements that compose the Hispanic mensural notation on original manuscripts is made by extracting the different glyphs to be designed (see Figure 7).

22 PASCUAL HERNÁNDEZ (2014).

¹³ http://www.cmme.org




Figure 7. First classification of symbols to be designed

The computer design of these symbols can be done in two different ways. The first one is using a raster design program, in which the color information of every pixel is stored²³. In this case, a possibility to recreate the symbols of musical notation is to photograph or digitize using a scanner a representative sample of each one and, after retouching the image to remove elements such as the lines of the staff, leave that symbol isolated. The problem with this option is the low versatility of the fonts thus created to be resized resulting in glyphs with little sharpness and quality.

The second option is to use a vectorial design application, in which what is represented is the geometry and constituent elements of each symbol, that is, its shape represented by points that delimit lines, the curvature of the arcs, the thickness of the lines along the path, and the color of each part of the shape. Fonts created in this way do not deform or reduce their quality after being resized. This is the preferred way to create typographic fonts and the one we use to create *Capitán*.

To be able to draw each of the glyphs that make up the font, a process of measurement and analysis of the behavior of the symbols is done (Figure 8).

 $^{23\} A$ pixel is the minimum subdivision of the screen of a computer or mobile device.




Figure 8. Typographic font creation: measurements

In order to have clean examples to be studied with the aim of being later edited by computer, a study is performed of how to draw them manually with pen and paper, as it was done in the 17th century. Thus, different pen and line types are tested: thickness and modulation (only a limited set of options considered are shown in Figure 9), different kinds of paper, colors and ink densities (see Figures 10 and 11).




Figure 9. Quills (pen-nibs)



Figure 10. Inks

 $-1 - 9 J_0 9 - 1$ $-1 - 9 J_0 9 - 1$ 1- 9109-1 - 9109 - 1 - 9109 - 1 - 9109 - 1 - 9209 - 1 - 9209 - 1 - 9209 - 1 - 9209 - 1

Figure 11. Combined tests with mensural figures

After selecting the best combination of quill, line, ink and color, as shown in the figures, all the symbols that will make up the font are drawn in sheets of paper with multiple variations of each one (see an excerpt in Figure 12) to later choose a representative of each symbol to be vectorized²⁴ (Figure 13).




Figure 12. Handwritten symbol drawing

²⁴ Using the Adobe Illustrator application.




Figure 13. Symbol vectorising

Once all symbols in vector format are available, the base elements of the font are defined (Figure 14) and the digital typography is created with a specific application (see Figure 15).




Figure 14. Font metrics excerpt (notes in Spanish)




Figure 15. Digital font editing

Most computer score editors use computer typographic fonts to represent music symbols. Each symbol must be assigned a code. In regular text fonts such Arial, the code 'a' is assigned to the glyph that represents that letter, etc. In the case of non-Western fonts, such as Chinese, or in music fonts Unicode²⁵ is used to index glyphs. Nowadays, de facto standard in the industry and scientific community of Musical notation is the Standard Music Font Layout (SMuFL)²⁶. For the kind of symbols present in that catalogue, such as *semibrevis*, clefs, dots, we have used the Unicode in SMuFL. For glyphs not available in SMuFL, an ad-hoc code has been given.

2.2. Computational musical model

There are two elements that make the correct interpretation of his handwritten Hispanic notation particularly difficult. The first is what is named *semitonia subintelecta*, whereby the pitch of the notes in the score may require an interpretation of the musician so that, according to the context, some unwritten alteration is added. This work does not include yet the treatment of this problem. The second element to take into account is the correct interpretation of the durations of the written elements, which also depend on the context. In order to be able to model it computationally, a weighted finite state transducer (WFST) has been used²⁷.

Formally, a weighted finite-state transducer is an 8-tuple $T = (\Sigma, \Delta, Q, I, F, E, F, \lambda, Q)$ where Σ is the input alphabet to the transducer; Δ is the output alphabet; Q is the finite state set; $I \subseteq Q$ is the initial state set; $F \subseteq Q$ is the final state set; $E \subseteq Q \times \{\Sigma \cup \varepsilon\} \times \{\Delta \cup \varepsilon\} \times Q$ a finite transition set; $\lambda : I \rightarrow N$ the initial weight function; and $Q : F \rightarrow N$ the final weight function. For the translation of the metric dimension of the mensural notation to a modern notation, the following transducer was constructed:

 $\Sigma = \{ \text{maxima, longa, brevis, semibrevis, minima, seminima, fusa} x \{ \text{void, colored} \}$

 $\Delta = \{\text{whole, half, quarter, 8}^{th}\} x \{\text{tied}, \varepsilon\} x \{\text{dot}, \varepsilon\}$

 $Q = \{1; 2; 3\} \times \{\text{half, colored}\} \times \{1; 2; 3; 4\} \cup$

 $I = \{ half : 1 : 0 \}$

 $F = \{Q\}$

K = N, is the number of times each edge is visited

²⁵ http://www.unicode.org

²⁶ http://www.smufl.org

²⁷ MOHRI (2004).

The initialization of the WFST has been done through an algorithm that generates all the possibilities of transition in function of the valid sequences of void and coloured figures based on the rules given by the writers of the time and the criteria for their transcription as Detailed in Ezquerro's book²⁸, setting all initial weights λ and ϱ to 1.

Figure 16 shows an extract of the transducer. For each time and subdivision of the meter (not represented graphically by bar lines but will be used for translation to modern notation) we have two nodes, one for the void figures (or white represented by W in the graph) and another for the colored (or black represented by a B). An additional node has been added for the perfect semibrevis (SBVP). The edges represent the possible figures that we can be found, given a coloring and a subdivision of a given meter. The following format is shown in the graph: $\langle input \rangle / \langle output \rangle$ #n @ $\langle instances \rangle$, where $\langle input \rangle$ is one of the possible mensural figures, colored or void, $\langle output \rangle$ is a figure in modern notation (possible dotted or tied), #n is the number of times this edge has been visited, which gives the idea of the importance of that sequence, and $\langle instances \rangle$ is a list of indices that indicates, for a given work, the positions in the input musical sequence where the edge has been visited (the latter element is not defined in the WFST but it is a useful information for its practical application).

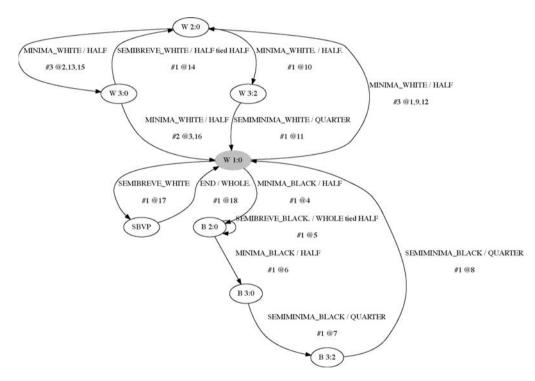


Figure 16. Part of the finite state weighted transducer.

The transcription process is done by visiting the successive edges, guided using the nodes representing times and colorings. Thus, with a note in a given time, we know whether its figure and coloring are correct or not, if there is an edge that starts from the node in which we are that is labelled with that figure and coloring. If the input is correct, the translation to modern notation is accomplished just by copying to the output the figure in modern notation the edge

²⁸ EZQUERRO ESTEBAN (2009).

is labelled with. If no edge for that figure and coloring is found, the system should ask the user if it has to be corrected, and a descending frequency order list with mensural figures that start from the current node is shown (see Figure 17). If instead, the user prefers to accept the input, the graph will be added a new edge, allowing this way the model to learn from the user action (the user may want to correct the previous note, what represents exactly the same situation we are describing).



Figure 17. The system prompts the user for a possible correction.

3. TRANSCRIPTION EXAMPLE

Using this system, the transcript of the manuscript shown in Figure 18²⁹ is shown in Figure 19.




Figure 18. Beginning of the composition No diviertan el llanto del niño, by Bernardo del Río, 17th century



Figure 19. Transcription of the extract in Figure 18.

4. CONCLUSIONS AND FUTURE WORKS

In this paper we have introduced the first results of an ongoing project for the transcription of manuscripts whose notation is different from the modern one. The translation is solved by using a simple computational learning model and a typographic font designed on purpose to represent the essence of the calligraphy of the Hispanic mensural notation of the centuries 16^{th} to 18^{th} .

Being a work still active, there is still much work to be done, such as the treatment of *semitonia subintellecta*, the completion of all possible symbols, even infrequent ones such as *ligature*, and exporting to music exchange file formats.

5. ACKNOWLEDGEMENTS

This project has been financed by the Ministry of Economy and Competitiveness project with the name TIMuL (TIN2013-48152-C2-1-R).

²⁹ EZQUERRO ESTEBAN (2000).

BIBLIOGRAPHY

- Bellini, Pierfrancesco and Nesi, Paolo, "Automatic justification and line-breaking of music sheets", in *International Journal of Human-Computer Studies*, 61/1 (2004): 104-137.
- Byrd, Donald Alvin, *Music notation by computer*. Doctoral dissertation, Computer Science Department, Indiana University, 1984.
- Ezquerro Esteban, Antonio, "El trabajo de RISM en España", in: 18 congreso de la Asociación International de Bibliotecas Musicales, Archivos y Centros de Documentatión - IAML, IVBM, AIBM, María Luz González Peña, ed. Madrid, AEDOM, Colección de monografías, 3, 1999: 335-342.
- Ezquerro Esteban, Antonio, Villancicos policorales aragoneses del siglo XVII. Barcelona, CSIC, 2000.
- Ezquerro Esteban, Antonio (ed.), Música de la Catedral de Barcelona a la Biblioteca de Catalunya: compositors de la cort en els temps dels darrers Àustries i els primers Borbons. Barcelona, Biblioteca de Catalunya, 2009.
- González Marín, Luis Antonio, Joseph Ruiz Samaniego (fl. 1653-1670): Vísperas. Barcelona, CSIC, 1999.
- González Marín, Luis Antonio, *Joseph Ruiz Samaniego* (fl. 1653-1670): Villancicos (de dos a dieciséis voces). Barcelona, CSIC, 2001.

- Mohri, Mehryar, Weighted Finite-State Transducer Algorithms. An Overview. Berlin-Heidelberg, Springer Verlag, 2004.
- Pascual Hernández, Beatriz. *Tipografía musical "Solera"*. PhD thesis. Degree project. Alicante, Escola d'Art i Superior de Disseny d'Alacant, 2014.
- Pugin, Laurent, "Editing Renaissance Music: The Aruspix Project", in: *Beihefte zur Editio*, *Internationales Jahrbuch für Editionswissenschaften*. Tübingen, Max Niemeyer, 2009: 94-103.
- Pugin, Laurent, Zitellini, Rodolfo and Roland, Perry, "Verovio - A library for Engraving MEI Music Notation into SVG", in: Proceedings of the 15th International Society for Music Information Retrieval Conference (ISMIR). Taipei, Taiwan, 2014: 107-112.
- Renz, Kai, Algorithms and Data Structures for a Music Notation System based on GUIDO Music Notation. Phil. Diss. Darmstadt, Fachbereich Informatik, Technische Universität Darmstadt, 2002: 1-163.
- Rubio, Samuel, *La polifonía clásica*. San Lorenzo de El Escorial, Real Monasterio de El Escorial, Biblioteca "La ciudad de Dios", 1956.
- Stinson, John and Stoessel, Jason, "Encoding medieval music notation for research", in: *Early Music*, 42/4 (2014): 613-617.
- Strayer, Hope R. "From Neumes to Notes: The Evolution of Music Notation", in *Musical Offerings*, 4/1 (2013): 1-14.

Recibido: 23.02.2015 Aceptado: 21.09.2017